



Methodology: face-to-face

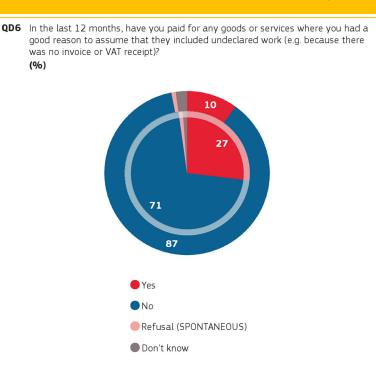
Special Eurobarometer 498

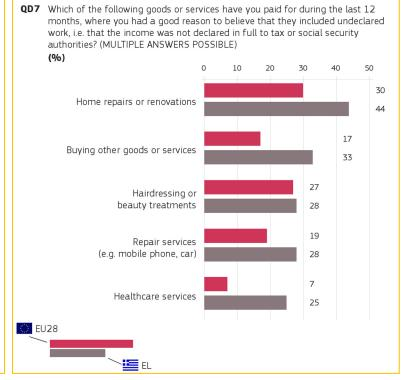
Undeclared work in the European Union

September 2019

Greece

1. THE DEMAND SIDE

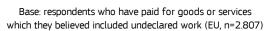


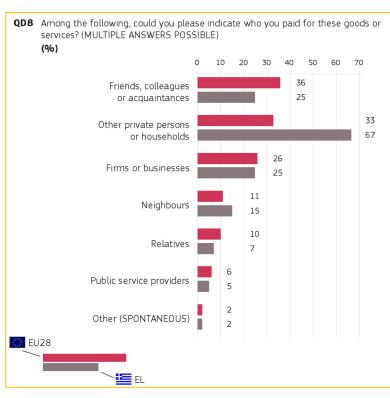


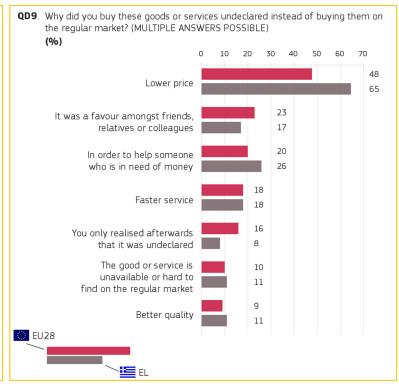
Base: all respondents (EU, n=27.565)

EL 🧧 Inner pie

EU28 Outer pie







Base: respondents who have paid for goods or services which they believed included undeclared work (EU, n=2.807)

Base: respondents who have paid for goods or services which they believed included undeclared work (EU, n=2.807)

^{*} At the time of fieldwork, the United Kingdom was still a member of the European Union, and therefore the UK results are included in the EU average.





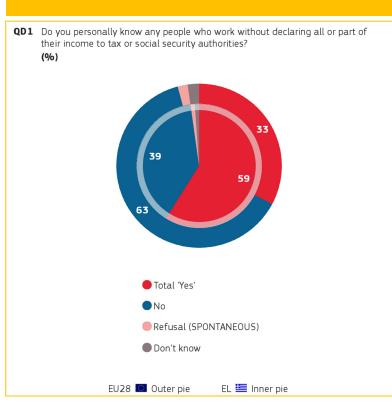
Methodology: face-to-face

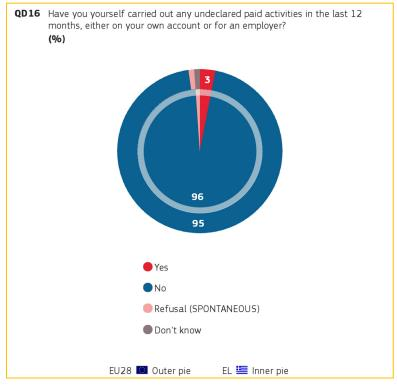
Special Eurobarometer 498

Undeclared work in the European Union

Greece September 2019

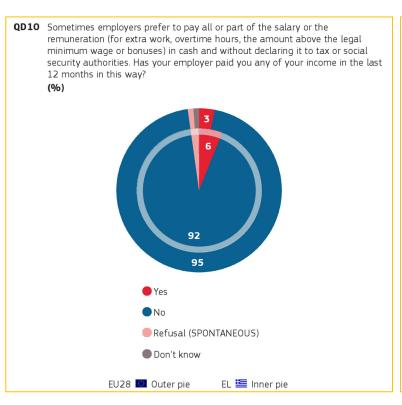
2. THE SUPPLY SIDE

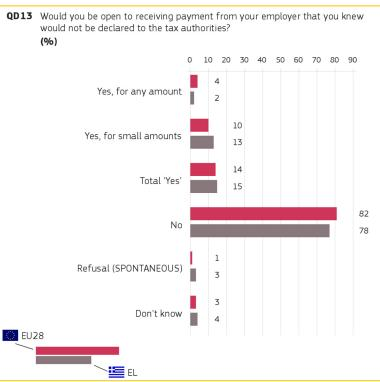




Base: all respondents (EU, n=27.565)







Base: employees (EU, n=12.252)

Base: employees who have not received undeclared cash payments in the last 12 months (EU, n=11.693)





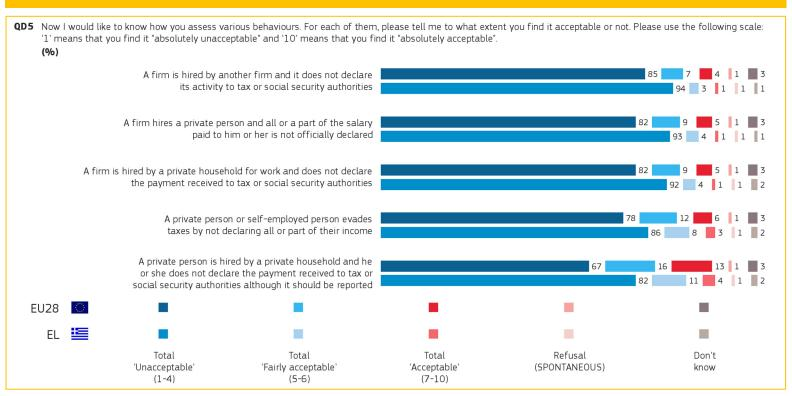
Methodology: face-to-face

Special Eurobarometer 498

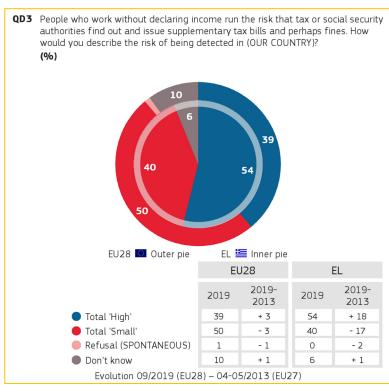
Undeclared work in the European Union

Greece September 2019

3. UNDECLARED WORK: PERCEPTIONS AND ACCEPTANCE



Base: all respondents (EU, n=27.565)



authorities find out and issue supplementary tax bills and perhaps fines. How would you describe the risk of being detected in (OUR COUNTRY)? (%) 匡 Answer: Total 'High' EU28 TOTAL 39 54 Know anyone who works undeclared 32 50 No 44 62 Paid for goods or services undeclared Yes 30 No 40 58 Carried out undeclared work Yes 30 28 No 40 55 Socio-demographic breakdown

QD3 People who work without declaring income run the risk that tax or social security

Base: all respondents (EU, n=27.565)

Base: all respondents (EU, n=27.565)

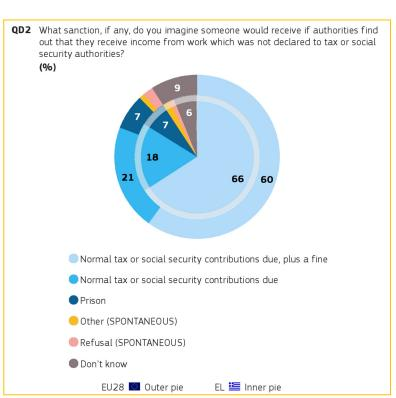


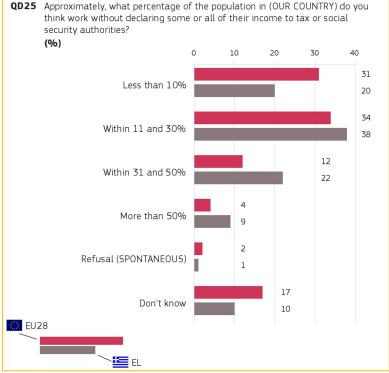


Special Eurobarometer 498

Undeclared work in the European Union

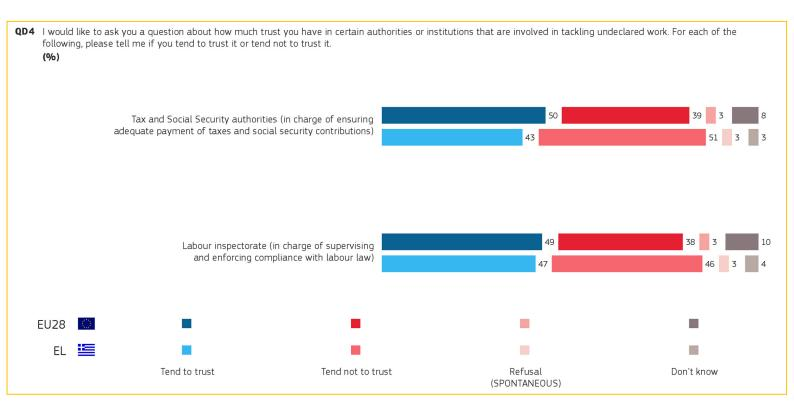
Greece September 2019





Base: all respondents (EU, n=27.565)

Base: all respondents (EU, n=27.565)



Base: all respondents (EU, n=27.565)